





HANLEY TRADITIONAL TILES

Handcrafted using English white earthenware clay, this traditionally made tile collection includes a range of field tiles in different sizes, along with matching baseboards, liner tiles, corner pieces, dado trims and bullnose versions. Use them in any number of formations, from classic subway to graphic chevron.

We have selected the enclosed 32 glaze colours and 32 sizes as a starting point for our clients, but custom sizes and colours are available upon request. These tiles also provide the foundation for our highly decorative Hanley Tubeline Collection, which can be mixed in with these solid colour tiles for embellished borders or other decorative details.

As with all handmade products slight variations will occur, be it subtle irregularities in shape, shade or crazing. This will not affect the performance or serviceability of the tile. In fact, it adds to the unique characteristics of a handmade product. You may even spot the tile-maker's fingerprints on the underside.

Due to the intricacy of the production, these tiles are suitable only for smaller-scale projects under 150sqm.

LEAD TIMES

All tiles are made to order. Lead-times are in 8-14 weeks depending on the size of the order, although this may increase during peak periods. Custom colours (beyond our palette of 32) may be available at additional cost and will add 8-16 weeks to your order. There is no minimum order. Standard colour samples are available for reference.

TILE SUITABILITY



INTERIOR ROOMS



FLOORS



FIREPLACE



KITCHEN SPLASHBACKS



BATHROOM WET-ROOM



OUTDOOR



SWIMMING POOLS



COMMERCIAL FLOORS

Handmade in Stoke on Trent.











GLAZE COLOURS



COLOUR: ICE C6



COLOUR: TRANSLUCENT C1



COLOUR: SNOW C2



COLOUR: ANTIQUE WHITE CRACKLE C53



COLOUR: FOG C25



COLOUR: OYSTER C28



COLOUR: LIME WASH C29



COLOUR: IVORY C36



COLOUR: CORNFLOWER C21



COLOUR: AVOCADO C18



COLOUR: PRIMROSE C14



COLOUR: STRAW C5



COLOUR: MIST C3



COLOUR: SEAGRASS C9



COLOUR: INCA GOLD C32



COLOUR: BLUSH C27



COLOUR: OCEAN C22



COLOUR: WILLOW C30



COLOUR: MUSTARD C15



COLOUR: DUSTY ROSE C4



COLOUR: MIDNIGHT C11



COLOUR: FERN C19



COLOUR: WHEAT C16



COLOUR: WATERMELON C24



COLOUR: SPRUCE C10



COLOUR: MOSS C20



COLOUR: TEAPOT C17



COLOUR: POMEGRANATE C8



COLOUR: CONIFER C26




COLOUR: FOREST C7




COLOUR: FLINT C13



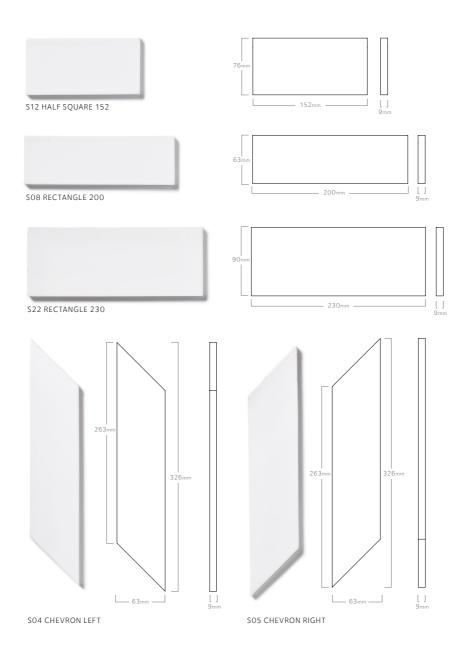
COLOUR: BLACK C12



HANLEY TRADITIONAL TILES 41 of 55



SIZES - FIELD TILES Sizes are nominal. Allowable variance 1.5%

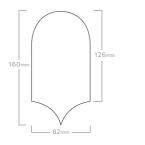


SIZES - FIELD TILES Sizes are nominal. Allowable variance 1.5%





S16 SCALLOP





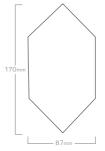
S17 HALF CIRCLE







S29 EXTENDED HEXAGON



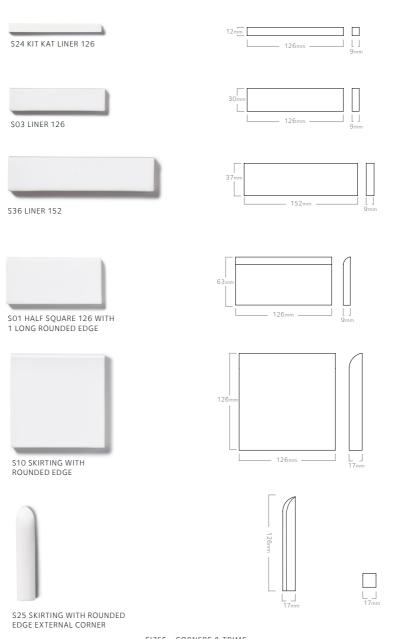





S30 SQUARE 61MM - PAIRS WITH S29 EXTENDED HEXAGON



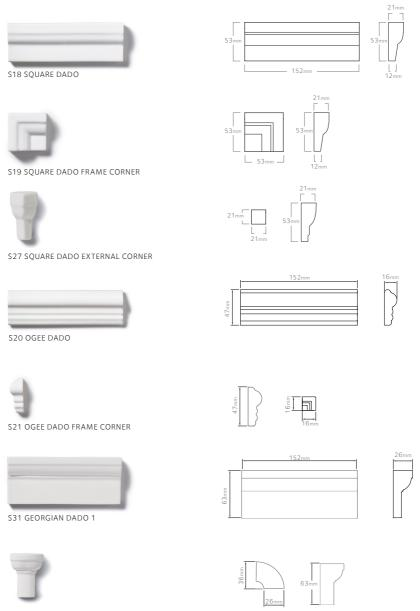
SIZES Sizes are nominal. Allowable variance 1.5%



SIZES - CORNERS & TRIMS Sizes are nominal. Allowable variance 1.5%



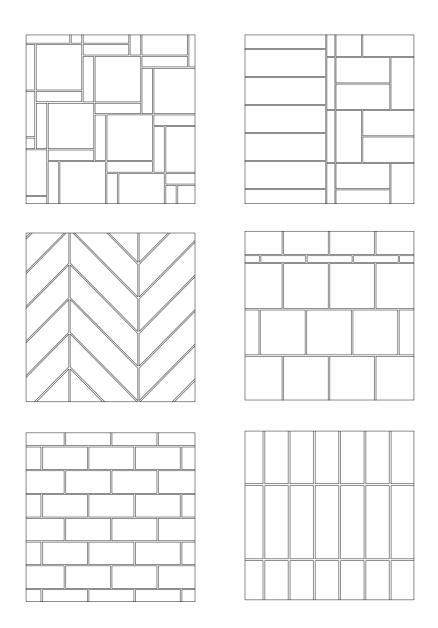
SIZES - CORNERS & TRIMS Sizes are nominal. Allowable variance 1.5%




S32 GEORGIAN DADO 1 EXTERNAL CORNER

SIZES - CORNERS & TRIMS Sizes are nominal. Allowable variance 1.5%







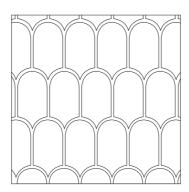
PATTERN SUGGESTIONS



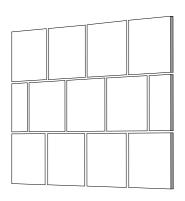
PATTERN SUGGESTIONS





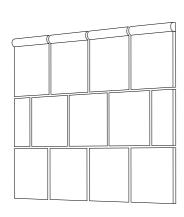


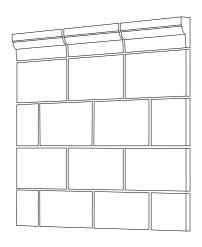
PATTERN SUGGESTIONS



GLAZED EDGE One or two edges can be glazed upon request

ROUND EDGE TRIM A rounded edge can be added to most field tiles upon request






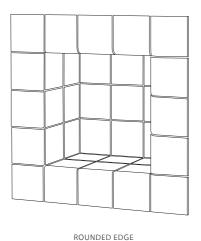
DADO TRIM

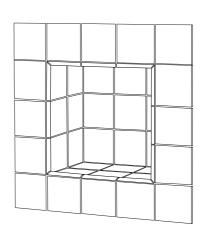
HALF ROUND TRIM

TILE TRIMS - FINISHING EDGES







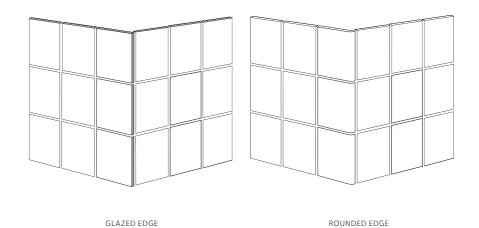


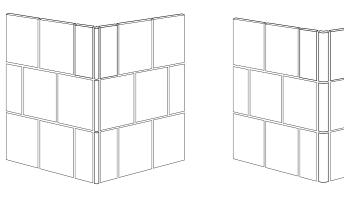
PENCIL QUADRANT TRIM

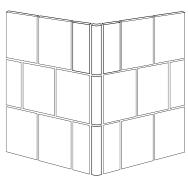
QUARTER ROUND TRIM

TILE TRIMS - CREATING A NICHE









PENCIL QUADRANT TRIM

QUARTER ROUND TRIM

TILE TRIMS - EXTERNAL CORNERS



